

PAIRING THE LI4278 TO A TABLET INSTRUCTION GUIDE



TECHNOLOGY SHOULD WORK TOGETHER.


In an effort to increase productivity and improve efficiencies, businesses continue to adopt consumer products for use in various enterprise applications. Zebra is making it easier than ever for our customers to leverage the superior decode capability of our enterprise grade, secure Bluetooth enabled cordless scanners and couple them with consumer-based devices.

The Symbol LI4278 Cordless Linear Imager offers many advantages when used as an auxiliary scanner for your tablet

- Excellent 1D scanning performance delivers superior scanning speed, motion and angular tolerance, and a wide data capture range that most embedded cameras just can't compete with in scan intensive situations
- iOS Virtual Keyboard Toggle let's you easily switch between scanning barcodes and entering data on the virtual keyboard
- Bluetooth v2.1 Provides improved security, performance, energy management and simple pairing over the
 Bluetooth wireless connection
- Built for all day everyday use survives multiple 6 foot drops to concrete and has superior battery power management that lasts well beyond a single shift in the highest usage profiles



LI4278





IPAD

FOLLOW THESE 10 EASY STEPS:

Set LI4278 Factory Defaults




2 Tł

1

The following barcodes must be scanned before attempting to pair the scanner to the Apple device.

Note: This feature is only available with LI4278 firmware PAABIS00-002-R00 or higher.



3

Select Settings from the iPad Desktop:



4 Turn Bluetooth On:

6

Settings	Blueto	ooth
Airplane Mode OFF		
S Wi-Fi Not Connected	Bluetooth	OFF
Bluetooth Off		
C Do Not Disturb		
Notifications		
General		
3 Sounds		
🙀 Brightness & Wallpaper		
Picture Frame		
Privacy		
🖄 iCloud		
Mail, Contacts, Calendars		
Notes		
Reminders		
Messages		

Tap the LI4278 to select it. The iPad automatically

connects to the linear imager. The scanner emits

a short low beep followed by a short high beep

indicating the successful connection.

5

Choose LI4278 from available Bluetooth devices. The serial number of the device assists in identifying the correct device:



Pad	8:08 AM	*
Settings	Bluetooth	
Airplane Mode OFF		
Wi-Fi Not Connected	Bluetooth	ON O
Bluetooth On	Devices 🔅	
Do Not Disturb	LI4278 MXA5VW77	Connected 📀
Notifications	DS3578 MXA5YP54	Not Paired
	IBM-CSC	Not Paired
General	MT2070 1109600506880	Not Paired
Sounds	WindowsCE	Not Paired
🛃 Brightness & Wallpaper	WindowsCE	Not Paired
Picture Frame	WindowsCE	Not Paireo
Privacy	WindowsCE	Not Paireo
iCloud	Now Discoveral	ble
Mail, Contacts, Calendars		
Notes		
Reminders		
Messages		



The device is now connected to the iPad as a keyboard device. Test it in an application that accepts keyboard input, such as Notes.



8 Tap the white + in the upper right to start a new Note.



Scan a barcode. It is displayed in the Note: 9



- 10 A quick double-pull of the scanner trigger will open or close the virtual keyboard.


iPad	3:37 PM \$ 100	%
Notes		+
Q Search	Today Sep 6 3:37 f 123abc	PM
Q Saurch	012345678905	
	1	
Q W E R	TYUIOP 43	
A S D	F G H J K L return	
	V B N M ! ? 4	
.?123	.?123	3



FOLLOW THESE 6 EASY STEPS:

The following barcodes must be scanned before attempting to pair the scanner to the Android device.











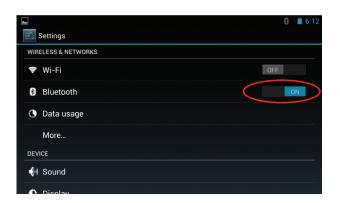




/ariable Pin Code



Under Settings, select Wireless Networks. Turn Bluetooth on.

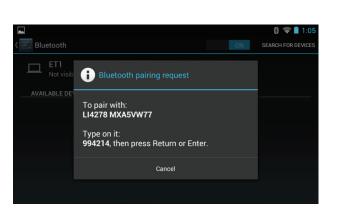




Select Search for Devices. From Available Devices, select the LI4278. The serial number of the scanner assists in identifying the correct device.



4 A pin code is issued. Scan the pin code followed by End of Message using the Alpha-Numeric Keyboard barcodes. When the pin is complete the scanner emits a short low beep followed by a short high beep indicating the successful connection.

















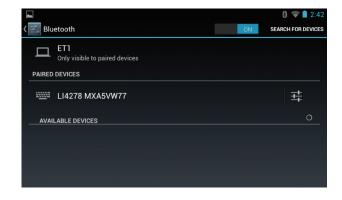








The device is now connected and is ready to scan when it is listed under Paired Devices.









Test the scanner in any application capable of accepting keyboard input.

			(1:01
234				\rightarrow
34				Sum 1
e ³ r ⁴	t y	u 7	i °o	9 p
d f	g l	ι j	k	
хс		o n	m	×
			•	Go
	d f	e r t y d f g l	e r t y u d f g h j	e r t y u i o d f g h j k x c v b n m



FOLLOW THESE 9 EASY STEPS:



The following barcodes must be scanned before attempting to pair the scanner to the Windows device.






WINDOWS 8.1 TABLET









Select Change PC settings:

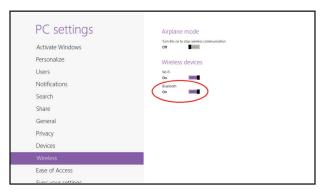
3



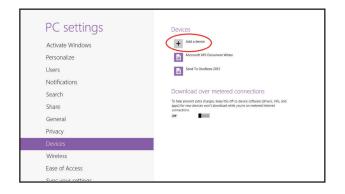
Select Wireless. Turn Bluetooth On:

2

Δ



Select Devices, and then Add a device: 5





Scanner is displayed in Devices. Select the LI4278 from the list of devices displayed. The serial number of the scanner assists in identifying the correct device.

PC settings	Devices
Activate Windows	+ Add a device
Personalize	LI4278 1309600500973
Users	Microsoft XPS Document Writer
Notifications	Send To OneNote 2013 Office
Search	
Share	Download over metered connections
General	To help prevent extra charges, keep this off so device software (drivers, info, and apps) for new devices won't download while you're on metered internet connections.
Privacy	Off.
Devices	
Wireless	
Ease of Access	
Supervour settings	

A pin code is issued. Scan the pin code followed by End of Message using the Alpha-Numeric Keyboard barcodes. When the pin is complete the scanner emits a short low beep followed by a short high beep indicating the successful connection.

PC settings	Devices
r e settings	
Activate Windows	+ Add a device
Paranaliza	Microsoft XPS Document Writer
	your keyboard
5020	is not your ULU73 UD90000097, and then pers (inter on the) 3 4 Cancer
Devices	
Wireless	
Ease of Access	

























The device is now connected and is ready to scan when it is listed under Devices.

PC settings	Devices
Activate Windows	+ Add a device
Personalize	LI4278 1301600500973
Users	Microsoft XPS Document Writer
Notifications	Send To OneNote 2013
Search	Unine
Share	Download over metered connections
General	To help prevent extra charges, keep this off so device software (drivers, info, and apps) for new devices won't dowrload while you're on metered internet connections.
Privacy	off
Devices	
Wireless	
Ease of Access	
Come consume and this are	

Test the scanner in any application capable of accepting keyboard input, such as **OneNote**. Tapping the keyboard icon in the lower right corner brings up the tablet's keyboard.

My Notebook + Quick Nates New Section 1 +				Search (Cori-E)
012345678905012345678905				Add Page
012343678903012343678903 Thursley, April 4, 2023 8 37 PM				123481C5
				012345670905012345678905
			6	N 1 M 4 20784
■ ● 5 町 ・	S0180023458212345870 - Microsoft Orwik	ote Pieview	0	2379M 7 H − θ ×
CI - 5 EI - RAZ HOAK REALT DAW HISTORY REALTH My Notebook + CARTERIN Mee Section (New Section)	SETERE C2H36212H5070 - Microsoft OneNik VIEW	nte Prancému		
QT ⊕ ⁵> BT + RAT HOME NERT DAW HISTORY RENEW	SETERE C2H36212H5070 - Microsoft OneNik VIEW	ste Preview		t H = θ × Sprin Search (Ori-4) ρ
CI - 5 EI - RAZ HOAK REALT DAW HISTORY REALTH My Notebook + CARTERIN Mee Section (New Section)	SETERE C2H36212H5070 - Microsoft OneNik VIEW	ste Preview		7 24 - 8 × Sprin β Search (2n-4) β
Q1 0 1 1 NAME HOLER MARK HOLER HOLER MN Notebook * Quarterer Newsfame(*) Newsfame(*) Thursdan, And M. 2013 12.21 M 13.21 M 13.21 M 13.21 M	SETERE C2H36212H5070 - Microsoft OneNik VIEW	da Paoleor		7 24 - 8 × Sprin β Search (2n-4) β
Image: State of the s	SETERE C2H36212H5070 - Microsoft OneNik VIEW	de Provens		7 24 - 8 × Sprin β Search (2n-4) β
Image: State of the s	SETERE C2H36212H5070 - Microsoft OneNik VIEW	Mr Province		7 24 - 8 × Sprin β Search (2n-4) β
Image: State of the s	SETERE C2H36212H5070 - Microsoft OneNik VIEW	de Provens		7 24 - 8 × Sprin β Search (2n-4) β
Image: State of the s	SETERE C2H36212H5070 - Microsoft OneNik VIEW	dd Pendow		7 24 - 8 × Sprin β Search (2n-4) β
Image: State of the s	SETERE C2H36212H5070 - Microsoft OneNik VIEW	the Presence		7 24 - 8 × Sprin β Search (2n-4) β
Q1 0 1 1 NAME HOLER MARK HOLER HOLER MN Notebook * Quarterer Newsfame(*) Newsfame(*) Thursdan, And M. 2013 12.21 M 13.21 M 13.21 M 13.21 M	SETERE C2H36212H5070 - Microsoft OneNik VIEW	da Proven		7 24 - 8 × Sprin β Search (2n-4) β
Q1 0 1 1 NAME HOLER MARK HOLER HOLER MN Notebook * Quarterer Newsfame(*) Newsfame(*) Thursdan, And M. 2013 12.21 M 13.21 M 13.21 M 13.21 M	SETERE C2H36212H5070 - Microsoft OneNik VIEW	dd heaw		7 24 - 8 × Sprin β Search (2n-4) β
Y II And Mark Mark Mark Mark	VIECONCERS November 1997	l		7 N - 8 × 1947
20 0	SETERE C2H362123HSET0 - Microsoft OneNii VIEW	ns hous		7 N - 9 K Igan J Igan J (104) - J O Matrix New Sales Sales
Y II And Mark Mark Mark Mark	t y u	i		7 N - 8 × 1947



Part number: GUIDE-LI4278-TABLET. Printed in USA 04/15. ©2015 ZIH Corp and/or its affiliates. All rights reserved. Zebra and the stylized Zebra head are trademarks of ZIH Corp., registered in many jurisdictions worldwide. All other trademarks are the property of their respective owners.

9